



MA46 Series

V4

### **Features**

- Constant Gamma Abrupt Junction: 0.5 Hyperabrupt Junctions: 0.75, 1.25 and 1.5
- Low Cost
- Surface Mount Packages
- Very High Quality Factor
- Capacitance Ratio to 10:1
- Case Style 1056 is Hermetic and may be Screened to JANTX levels
- Tape and Reel Packaging Available

# **Description Applications**

M/A-COM offers four families of low cost surface mount gallium arsenide tuning varactors. All families have silicon nitride protected junctions for low leakage current and high reliability.

The **MA46H500** through **MA46H504** family has hyperabrupt junctions with constant gamma of 1.5 from 2 to 12 volts and high quality factor.

The MA46H200 through MA46H206 family has hyperabrupt junctions with constant gamma of 1.25 from 2 to 20 volts and higher quality factor.

The MA46H070 through MA46H073 family has hyperabrupt junctions with constant gamma of 0.75 from 0 to 20 volts and very high quality factor.

The **MA46504** through **MA46506** family has abrupt junctions with constant gamma of 0.5 from 0 to 30 volts and the highest quality factor.

# **Applications**

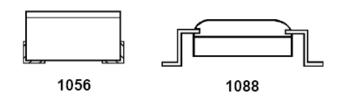
The MA46H500 through MA46H504 (gamma 1.5) family of constant gamma hyperabrupt GaAs tuning varactors is designed for wide bandwidth VCOs and voltage tuned filters where limited bias voltage is available. These varactors have lower quality factor than the other families of GaAs varactors.

The MA46H200 through M46H206 (gamma 1.25) family of constant gamma hyperabrupt GaAs tuning varactors has the largest capacitance ratio of the families of GaAs varactors and high quality factor. These diodes are very well suited for wide bandwidth VCOs and VTFs where the optimum combination of very wide tuning range and high quality

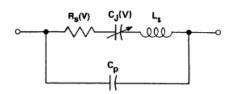
#### Absolute Maximum Ratings @ T<sub>A</sub>=+25 °C

Parameter	Absolute Maximum		
Parameter	Case 1056	Case 1088	
Operating Temperature	-65°C to +150°C	-65°C to +125°C	
Storage Temperature	-65°C to +200°C	-65°C to +125°C	
Reverse Voltage	Breakdown Voltage		
Forward Current	50mA @ 25°C		
Power Dissipation	50mW @ 25°C , derate linearly to 0mW at maximum operating temperature		

#### **Common Case styles**



PACKAGED TUNING VARACTOR EQUIVALENT CIRCUIT



The MA46H070 through MA46H073 (gamma 0.75) family of constant gamma hyperabrupt GaAs tuning varactors has quality factor approaching that of abrupt junction varactors, but higher capacitance change versus tuning voltage. These diodes are very well suited for narrowerbandwidth VCOs and VTFs where wide tuning range and very high quality factor are required.

The MA46504 through MA46506 (gamma 0.5) family ofconstant gamma abrupt GaAs tuning varactors has the highest quality factor. These diodes are very well suited for narrower bandwidth VCOs and VTFs where highestquality factor is of paramount concern

- North America Tel: 800.366.2266 / Fax: 978.366.2266
- Europe Tel: 44.1908.574.200 / Fax: 44.1908.574.300
- Asia/Pacific Tel: 81.44.844.8296 / Fax: 81.44.844.8298





MA46 Series

**V4** 

## Electrical Specifications @ $T_A = +25$ °C

#### **Gamma 0.5 Abrupt Tuning Varactors**

Breakdown Voltage @ 10 µA = 30 V minimum Reverse Current @ 24 V = 100 nA maximum Gamma = 0.48 - 0.50, VR = 0 to 30 V

Part Number	Total Capaci- tance <sup>2,3,5,7</sup> +/-10%	Total Capacitance Ratio	Q Minimum
	Vr=4V	<u>Vr=0V</u> Vr=30V	Vr=4V f=50MHz
	(pF)	-	-
MA46504	0.5 - 0.7	2.1	6000
MA46505	0.9 - 1.1	2.8	5700

### Electrical Specifications @ $T_A = +25$ °C

#### **Gamma 1.25 Hyperabrupt Tuning Varactors**

Breakdown Voltage @ 10 µA = 22 V minimum Reverse Current @ 16 V = 100 nA maximum Gamma = 1.13 - 1.38, VR = 2 to 20 V

Part Number	Total Capaci- tance <sup>2,3,5,7</sup> +/-10%	Total Capacitance Ratio	Q Minimum
	Vr=4V	<u>Vr=2V</u> Vr=20V	Vr=4V f=50MHz
	(pF)	-	-
MA46H200	0.5-0.7	3	3000
MA46H201	0.9-1.1	4.1	3000
MA46H202	2.7-3.3	5.6	2000
MA46H203	4.5-5.5	10	1500
MA46H204	9-11	10	1500
MA46H205	10.8-13.2	10	1500

### Electrical Specifications @ $T_A = +25$ °C

#### Gamma 0.75 Hyperabrupt Tuning Varactors

Breakdown Voltage @ 10 µA = 20 V minimum Reverse Current @ 16 V = 100 nA maximum Gamma = 0.68 - 0.83, VR = 0 to 20 V

Part Number	Total Capaci- tance <sup>2,3,5,7</sup> +/-10%	Total Capacitance Ratio	Q Minimum
1 art Number	Vr=4V	<u>Vr=0V</u> Vr=20V	Vr=4V f=50MHz
	(pF)	-	-
MA46H070	0.5 - 0.7	5.5	4500
MA46H071	0.9 - 1.1	6.4	4500
MA46H072	2.7 - 3.3	7.5	3000
MA46H073	4.5 - 5.5	7.5	2200

### Electrical Specifications @ $T_A = +25$ °C

#### **Gamma 1.5 Hyperabrupt Tuning Varactors** Breakdown Voltage @ 10µA = 18 V minimum Reverse Current @ 14 V = 100 nA maximum Gamma = 1.4 - 1.6, VR = 2 to 12 V

Part Number	Total Capaci- tance <sup>2,3,5,7</sup> +/-10%	Total Capacitance Ratio	Q Minimum
	Vr=4V	<u>Vr=2V</u> Vr=12V	Vr=4V f=50MHz
	(pF)	-	-
MA46H500	0.5-0.7	2.8	2500
MA46H501	0.9-1.1	3.9	2500
MA46H503	4.5-5.5	8.1	1200
MA46H504	9-11	8.1	1200

#### Notes:

- 1. Case parasitics (Cp and Ls) are given for most case styles along with case outlines in the appendix. The Cp values listed typically have tolerances of ±0.02 pF.
- 2. The values guaranteed for gamma are measured on unpackaged chips. The total capacitance versus bias voltage curve will deviate

slightly from the chip capacitance versus bias voltage curve due to the package parasitic capacitance (Cp).

- 3. Capacitance is measured at 1 MHz.
- 4. Reverse voltage (VB) is measured at 10 microamps.
- 5. The total capacitance and capacitance ratios shown are for diodes housed in case style 30. Other case styles will result in different values.

Specifications Subject to Change Without Notice.

- North America Tel: 800.366.2266 / Fax: 978.366.2266
- **Europe** Tel: 44.1908.574.200 / Fax: 44.1908.574.300
- Asia/Pacific Tel: 81.44.844.8296 / Fax: 81.44.844.8298



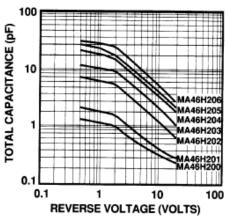


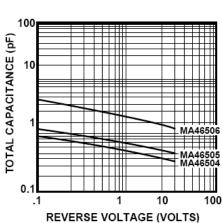
**MA46 Series** 

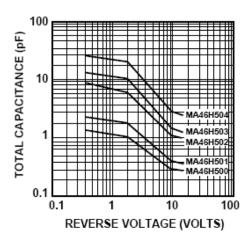
V4

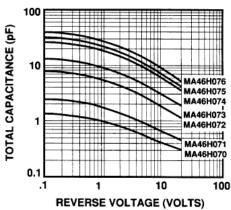
#### **Typical Performance Curves**

#### Capacitance vs Reverse Voltage

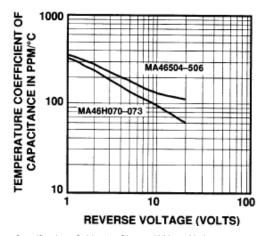


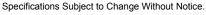


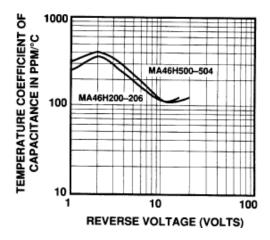




#### Temperature Coefficient of Capacitance vs Reverse Voltage







- North America Tel: 800.366.2266 / Fax: 978.366.2266
- Europe Tel: 44.1908.574.200 / Fax: 44.1908.574.300
- Asia/Pacific Tel: 81.44.844.8296 / Fax: 81.44.844.8298



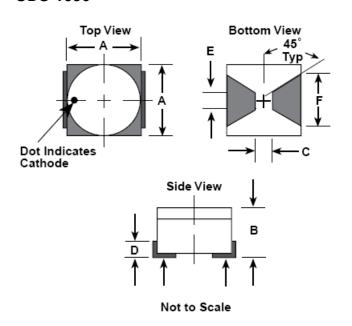


**MA46 Series** 

**V4** 

### **Case Styles**

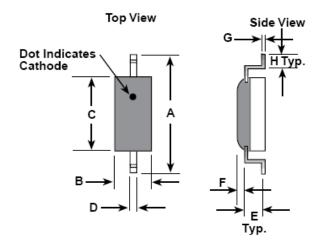
#### **ODS-1056**



	INCHES		MILLIN	IETERS
DIM.	MIN.	MAX.	MIN.	MAX.
Α	0.065	0.075	1.72	1.90
В	0.034	0.041	0.86	1.04
С	0.030	0.036	0.76	0.91
D	0.013	0.017	0.33	0.44
Е	0.010	0.014	0.25	0.36
F	0.043	0.053	1.09	1.35

Package Capacitance: 0.15 pF Typical Package Inductance: 0.45 nH Typical

#### **ODS-1088**



	INCHES		CHES MILLIMETER	
DIM.	MIN.	MAX.	MIN.	MAX.
Α	0.175	0.195	4.44	4.95
В	0.040	0.050	1.02	1.27
С	0.085	0.095	2.16	2.41
D	0.015	0.025	0.38	0.64
Е	0.010	0.015	0.25	0.38
F	0.015	0.020	0.38	0.51
G	0.004	0.006	0.10	0.15
Н	0.020	0.030	0.51	0.76
J	0.013	0.033	0.33	0.84
K	0.003	0.005	0.08	0.13

Package Capacitance: 0.13 pF Typical Package Inductance: 0.50 nH Typical

#### **Ordering Information**

These GaAs tuning varactors are available in either case style as shown. When ordering, specify the desired case style by adding the case designation as a suffix to the model number. For example, a MA46H200-1088 specifies a 1.25 gamma hyperabrupt tuning diode in case style 1088.

4

M/A-COM Inc. and its affiliates reserve the right to make changes to the product(s) or information contained herein without notice. M/A-COM makes no warranty, representation or guarantee regarding the suitability of its products for any particular purpose, nor does M/A-COM assume any liability whatsoever arising out of the use or application of any product(s) or information.

- North America Tel: 800.366.2266 / Fax: 978.366.2266
- Europe Tel: 44.1908.574.200 / Fax: 44.1908.574.300
- Asia/Pacific Tel: 81.44.844.8296 / Fax: 81.44.844.8298